

North Mianus Elementary School

Family Survey

Spring 2023

	Home School	Home School			Student
Family composite	Connection A	Connection B	School Fit	School Safety	Experience
Scores	(Q 12, 15, 16)	(Q5-16)	(Q17-23)	(Q24-28)	(Q30-34)
North Mianus	89.7%	94.4%	87.7%	95.4%	91.7%

Survey Metrics

	Deployment Metrics				
5-May-23 30-May-23	Sent Delivered Bounced	15,721 15,442 279			
	1	5-May-23 Sent 30-May-23 Delivered			

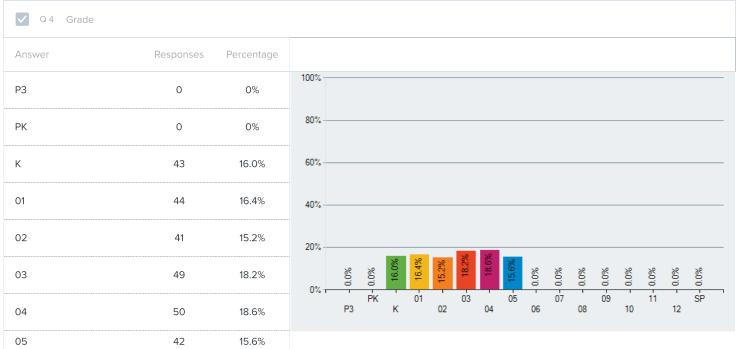
Response	Metrics
VESPOUSE	METHE

Completed	3,302
Unique Access Rate	21.38%
Incomplete	172
Incomplete Incl. in Report	13

Language AII

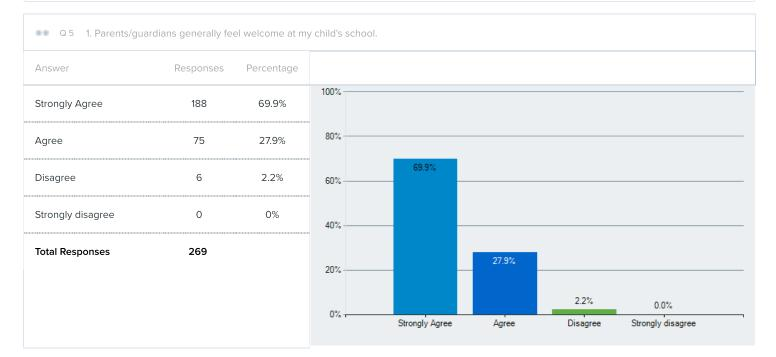


Bar Graph Report



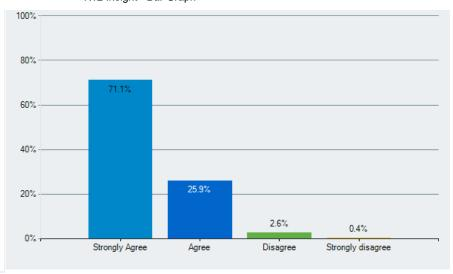
Total Responses	269	
SP	0	0%
12	0	0%
11	0	0%
10	0	0%
09	0	0%
08	0	0%
07	0	0%
06	0	0%

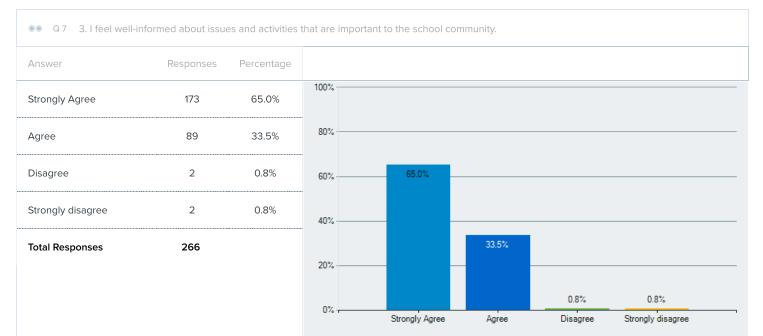
Because multiple answers per participant are possible, the total percentage may exceed 100%.

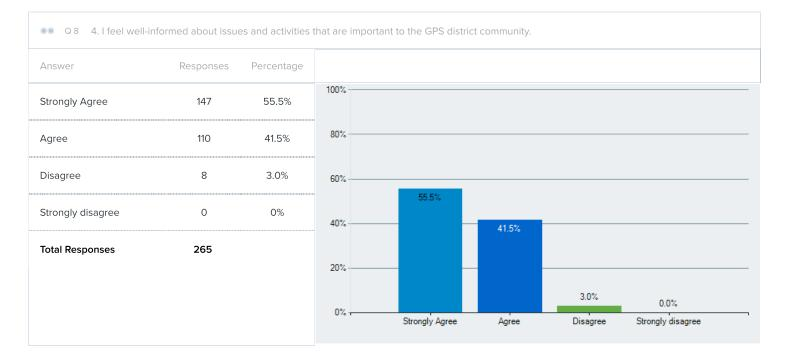


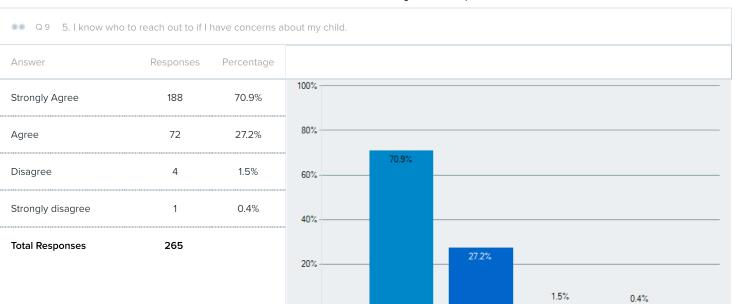
●● Q6 2. There is a r	mutual sense of resp	pect and cooper
Answer	Responses	Percentage
Strongly Agree	189	71.1%
Agree	69	25.9%
Disagree	7	2.6%
Strongly disagree	1	0.4%











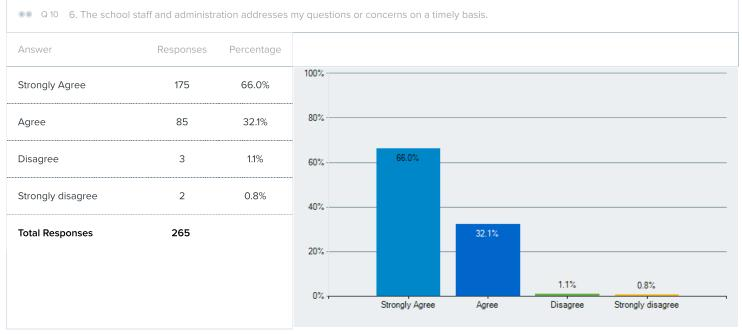
Strongly Agree

Agree

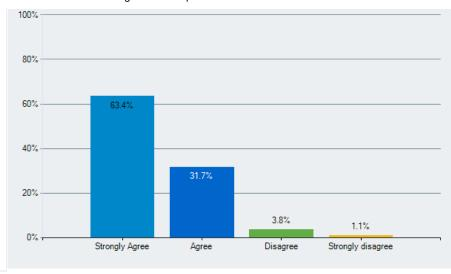
Disagree

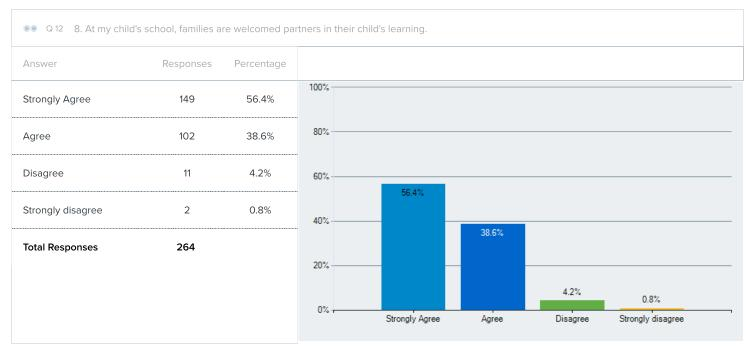
Strongly disagree

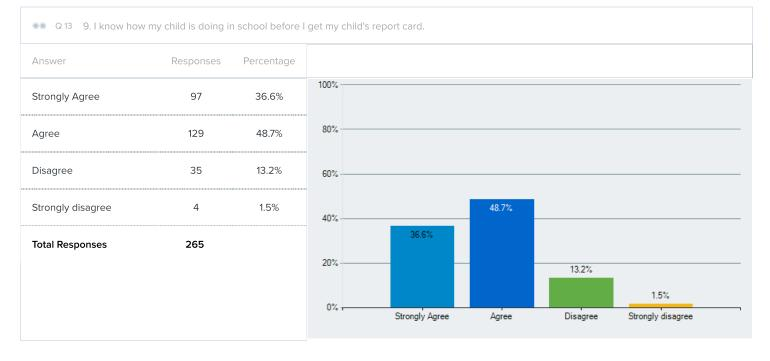
0%+

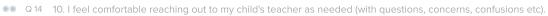


approachable and
Percentage
63.4%
31.7%
3.8%
1.1%







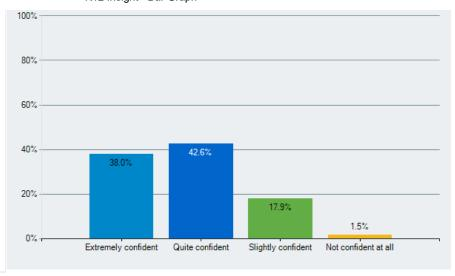


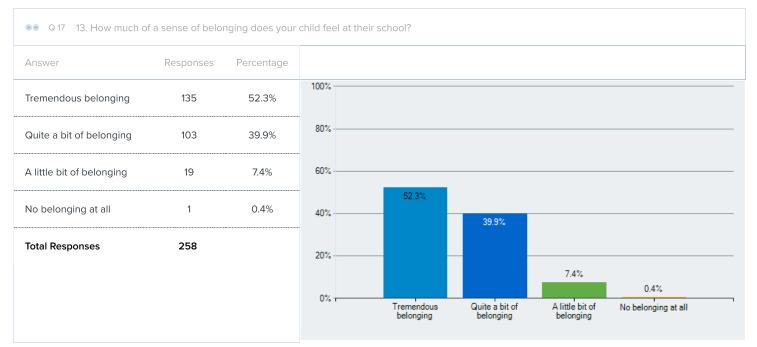
Responses	Percentage					
204	77.0%	100%				
53	20.0%	80%	77.0%			
5	1.9%	60%-				
3	1.1%	40%	_			
265		20%		20.0%		
		0%	Strongly Agree	Agree	1.9% Disagree	1.1% Strongly disagree
	204 53 5	204 77.0% 53 20.0% 5 1.9% 3 1.1%	Responses Percentage 204 77.0% 53 20.0% 5 1.9% 60% 265	204 77.0% 53 20.0% 5 1.9% 60% 265	204 77.0% 53 20.0% 5 1.9% 60% 3 1.1% 40% 265	Responses Percentage 204 77.0% 53 20.0% 5 1.9% 60% 3 1.1% 40% 205 200% 1.9%

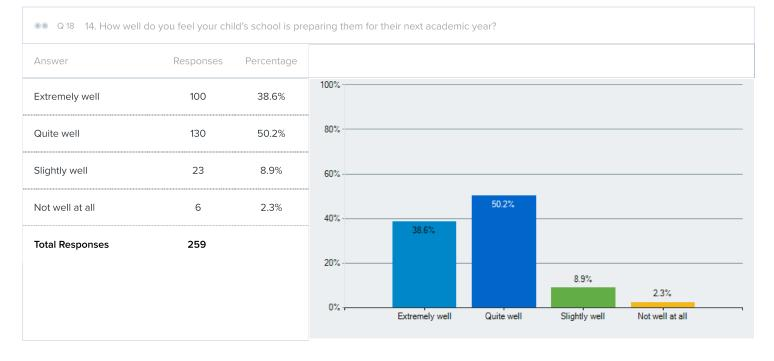
Q 15 11. There are adequate opportunities for me to express my concerns and opinions about important issues impacting my child.

Answer	Responses	Percentage					
Strongly Agree	145	55.1%	100%				
Agree	101	38.4%	80%-				
Disagree	16	6.1%	60%				
Strongly disagree	1	0.4%	40%	55.1%			
Total Responses	263				38.4%		
			20%			6.1%	0.40
			0%	Strongly Agree	Agree	Disagree	0.4% Strongly disagree

Q 16 12. How confid	dent are you in your	ability to suppo
Answer	Responses	Percentage
Extremely confident	100	38.0%
Quite confident	112	42.6%
Slightly confident	47	17.9%
Not confident at all	4	1.5%
Total Responses	263	









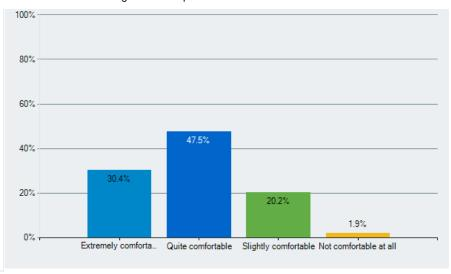
●● Q 19 15. How wel	I do trie activities offe	red at your crillo	13 SCHOOL HIGHE	Titleli litterests:			
Answer	Responses	Percentage					
Extremely well	81	31.2%	100%				
Quite well	144	55.4%	80% -				
Slightly well	33	12.7%	60%				
Not well at all	2	0.8%	40%		55.4%		
Total Responses	260		20%	31.2%			
			20%			12.7%	
			0%				0.8%
			0.01	Extremely well	Quite well	Slightly well	Not well at all

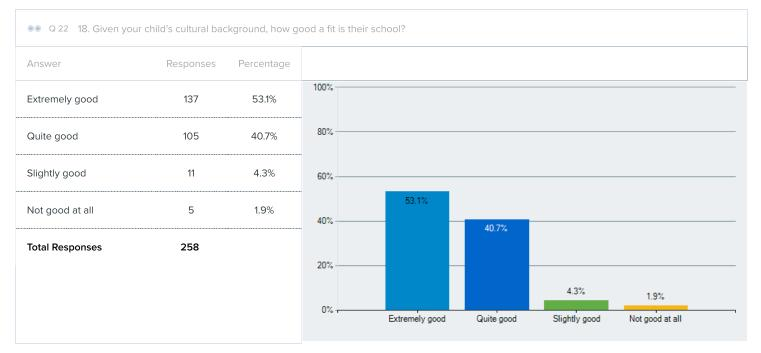
Q 20 16. At your child's school, how well does the overall approach to discipline work for your child?

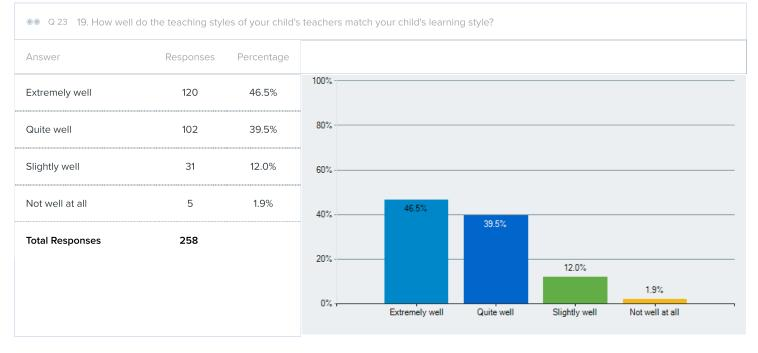
Answer	Responses	Percentage	
Extremely well	104	40.6%	100%
Quite well	122	47.7%	80%
Slightly well	27	10.5%	60%
Not well at all	3	1.2%	40%
Total Responses	256		20%
			10.5%
			0% Extremely well Quite well Slightly well Not well at all

Q 21 17. How comfortable is your child in asking for help from school adults?

Answer	Responses	Percentage
Extremely comfortable	78	30.4%
Quite comfortable	122	47.5%
Slightly comfortable	52	20.2%
Not comfortable at all	5	1.9%
Total Responses	257	









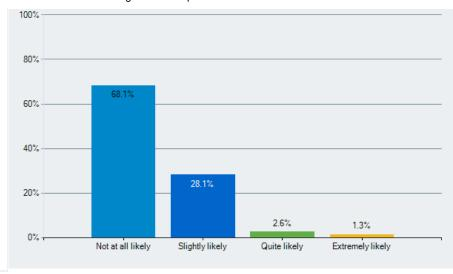
●● Q 24 20. How ofte	en do you worry abou	ıt violence at yo	ur child's school?				
Answer	Responses	Percentage					
Almost never	120	46.7%	100%				
Once in a while	107	41.6%	80%				
Frequently	23	8.9%	60%				
Almost always	7	2.7%	40%	46.7%	41.6%		
Total Responses	257		20%				
			0%-			8.9%	2.7%
				Almost never	Once in a while	Frequently	Almost always

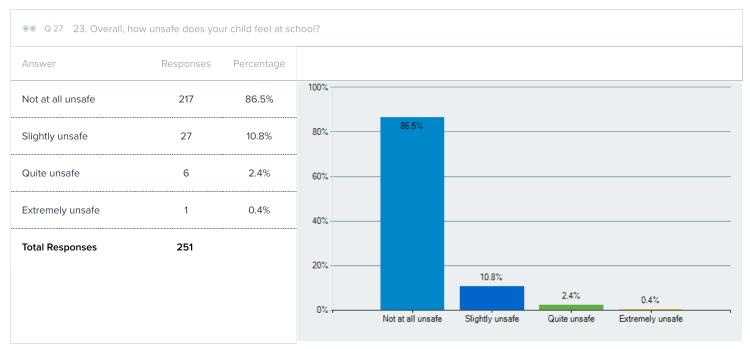
© Q 25 21. If a student is bullied at your child's school, how difficult is it for them to get help from an adult?

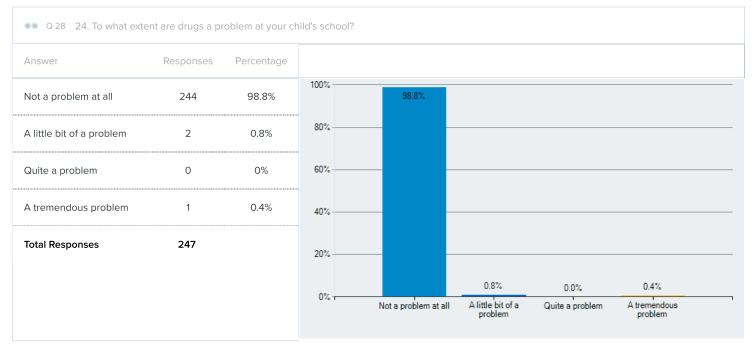
Answer	Responses	Percentage					
Not at all difficult	147	63.1%	100%				
Slightly difficult	76	32.6%	80% -				
Quite difficult	7	3.0%	60%	63.1%			
Extremely difficult	3	1.3%	40%				
Total Responses	233		20%		32.6%		
						3.0%	1.3%
			0%	Not at all difficult	Slightly difficult	Quite difficult	Extremely difficult

Q 26 22. How likely is it that someone from your child's school will bully them online?

Answer	Responses	Percentage
Not at all likely	160	68.1%
Slightly likely	66	28.1%
Quite likely	6	2.6%
Extremely likely	3	1.3%
Total Responses	235	

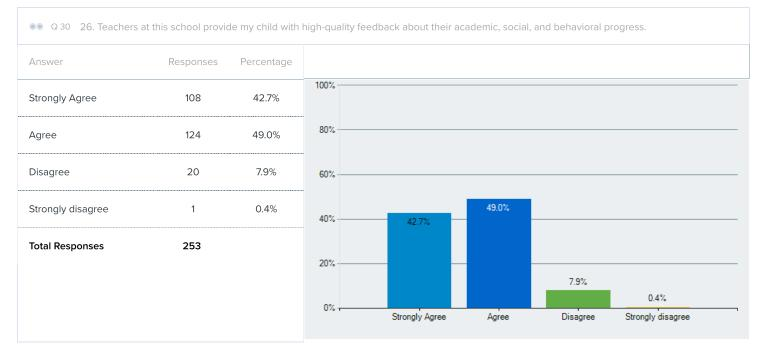




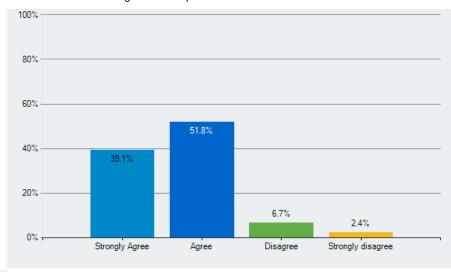


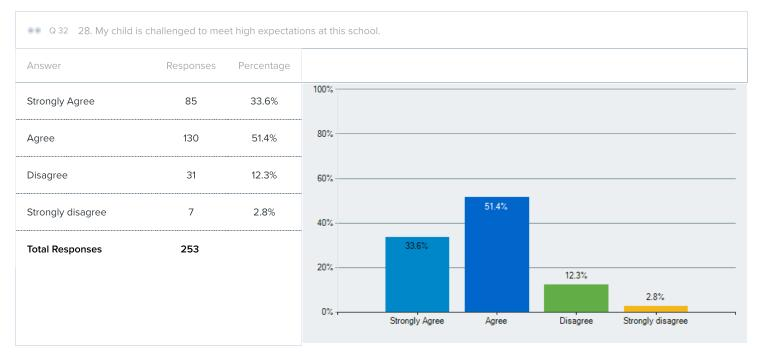
© 29 25. For PK-8 families only: During the 2022-2023 school year, GPS partnered with the Greenwich Police Department to provide 5 full time officers with each officer responsible for 3 schools (PK-8) in close proximity. GPS has seen a much greater presence on the campus, inside the buildings, and in general a higher visibility by staff, students, and families. How do you feel these measures impact the safety of your children and the school?

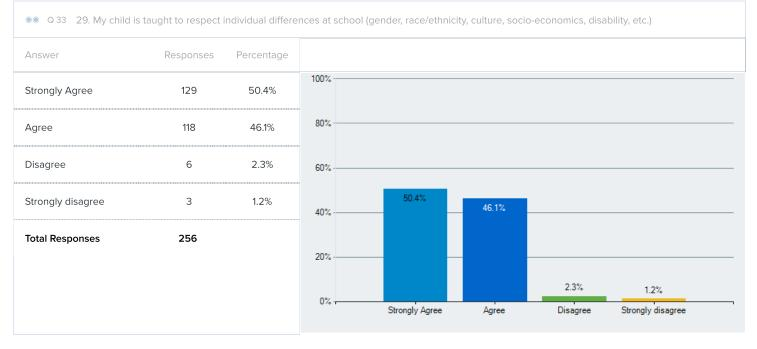
Answer	Responses	Percentage	
I feel the school is much safer.	90	36.0%	100%
I feel the school is safer.	142	56.8%	80%
I do not think that the officer makes a difference in regards to safety.	16	6.4%	60% - - - - - - -
I would prefer that we not have any officers at school.	2	0.8%	20%
Total Responses	250		1 feel the school is much safer. I feel the school is officer makes a we not have any difference in regards officers at school. to safety.

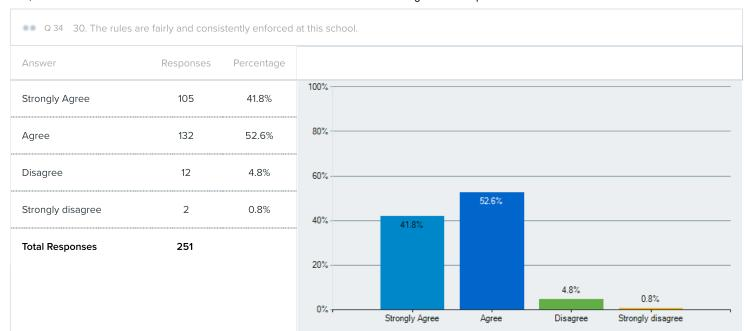


●	can get the extra help	and resources
Answer	Responses	Percentage
Strongly Agree	99	39.1%
Agree	131	51.8%
Disagree	17	6.7%
Strongly disagree	6	2.4%
Total Responses	253	









The total percentage may exceed 100% due to rounding errors.