

Central Middle School

Family Survey Spring 2021



Report created by Panorama Education



Summary

Topic Description	Results	Comparison
Home School Connection 90%	86% Middle Schools	
		86% Secondary Schools89% Greenwich Public Schools
School Fit Families' perceptions of how well a school matches their child's developmental needs.	66%	61% Middle Schools61% Secondary Schools
		69% Greenwich Public Schools
School safety	83%	81% Middle Schools75% Secondary Schools83% Greenwich Public Schools
Student experience	87%	85% Middle Schools86% Secondary Schools88% Greenwich Public Schools

142 responses

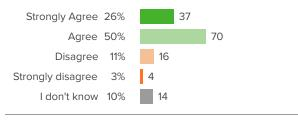


Home School Connection



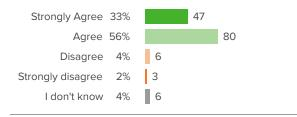
How did people respond?

Q.1: Although Covid limited visitation this year, parents/guardians generally feel welcome at my child's school.



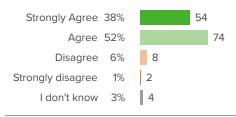
Favorable: 84%

Q.2: There is a mutual sense of respect and cooperation between/among faculty/staff and parents at this school.



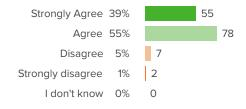
Favorable: 93%

Q.3: I feel well-informed about issues and activities that are important to the school community.



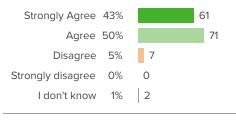
Favorable: 93%

Q.4: I feel well-informed about issues and activities that are important to the GPS district community.



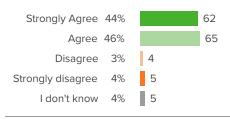
Favorable: 94%

Q.5: I know who to reach out to if I have concerns about my child.



Favorable: 95%

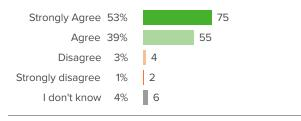
Q.6: The school staff and administration addresses my questions or concerns on a timely basis.



Favorable: 93%

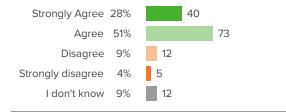


Q.7: The school administration is approachable and helpful.



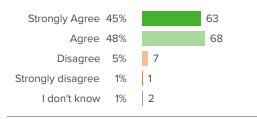
Favorable: 96%

Q.8: At my child's school, families are welcomed partners in their child/ren's learning.



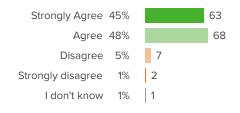
Favorable: 87%

Q.9: I know how my child is doing in school before I get my child's report card.



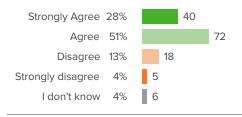
Favorable: 94%

Q.10: I feel comfortable reaching out to my child's teacher as needed (with questions, concerns, confusions etc).



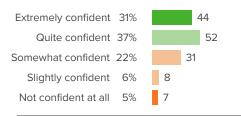
Favorable: 94%

Q.11: There are adequate opportunities for me to express my concerns and opinions about important issues impacting my child.



Favorable: 83%

Q.12: How confident are you in your ability to support your child's learning at home?



Favorable: 68%



School Fit

Your average

66%

142 responses

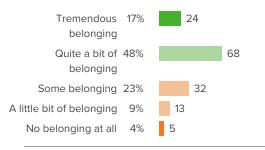
School Type average: **61%** Middle Schools

School Type average: **61%** Secondary Schools

District average: **69%** Greenwich Public Schools

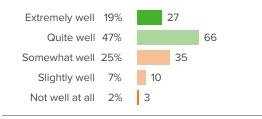
How did people respond?

Q.1: How much of a sense of belonging does your child feel at his/her school?



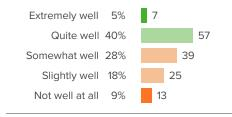
Favorable: 65%

Q.2: How well do you feel your child's school is preparing him/her for his/her next academic year?



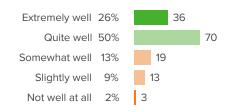
Favorable: 66%

Q.3: How well do the activities offered at your child's school match his/her interests?



Favorable: 45%

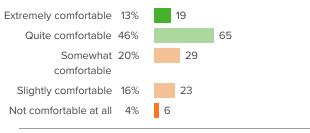
Q.4: At your child's school, how well does the overall approach to discipline work for your child?



Favorable: 75%

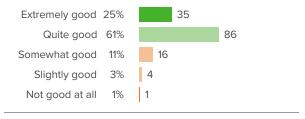


Q.5: How comfortable is your child in asking for help from school adults?



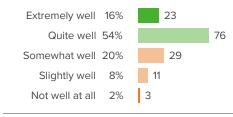
Favorable: 59%

Q.6: Given your child's cultural background, how good a fit is his/her school?



Favorable: 85%

Q.7: How well do the teaching styles of your child's teachers match your child's learning style?



Favorable: 70%



School safety

Your average

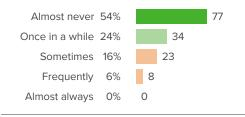
School Type average: 81%

School Type average: 75%

District average: 83%

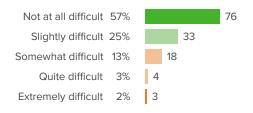
How did people respond?

Q.1: How often do you worry about violence at your child's school?



Favorable: 78%

Q.2: If a student is bullied at your child's school, how difficult is it for him/her to get help from an adult?



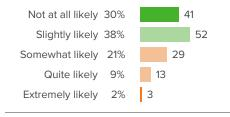
Favorable: 81%

Middle Schools

Secondary Schools

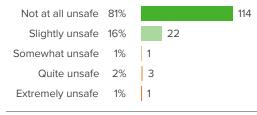
Greenwich Public Schools

Q.3: How likely is it that someone from your child's school will bully him/her online?



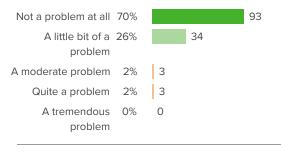
Favorable: **67%**

Q.4: Overall, how unsafe does your child feel at school?



Favorable: 96%

Q.5: To what extent are drugs a problem at your child's school?



Favorable: 95%

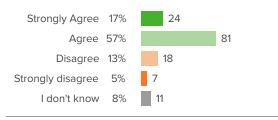


Student experience



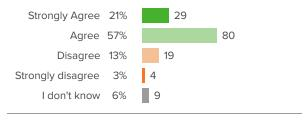
How did people respond?

Q.1: Teachers at this school provide my child with high-quality feedback about his/her academic, social, and behavioral progress.



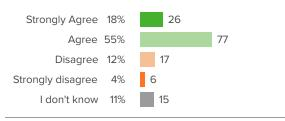
Favorable: 81%

Q.2: My child can get the extra help and resources they need to be successful.



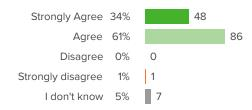
Favorable: 83%

Q.3: My child is challenged to meet high expectations at this school.



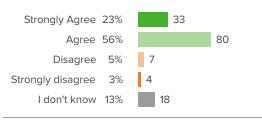
Favorable: 82%

Q.4: My child is taught to respect individual differences at school (gender, race/ethnicity, culture, socio-economics, disability, etc.)



Favorable: 99%

Q.5: The rules are fairly and consistently enforced at this school.



Favorable: 91%