

Greenwich Public Schools

Family Survey Spring 2021



Report created by Panorama Education



PANORAMA

Summary

Topic Description	Results	Benchmark
Home School Connection	89%	
School Fit Families' perceptions of how well a school matches their child's developmental needs.	69%	40th - 59th percentile compared to others nationally
School safety	83%	60th - 79th percentile compared to others nationally
Student experience	88%	

2,643 responses

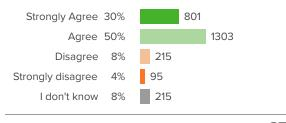


Home School Connection



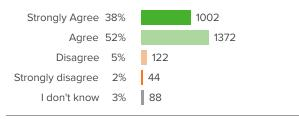
How did people respond?

Q.1: Although Covid limited visitation this year, parents/guardians generally feel welcome at my child's school.



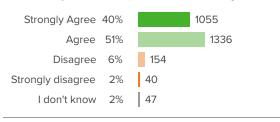
Favorable: 87%

Q.2: There is a mutual sense of respect and cooperation between/among faculty/staff and parents at this school.



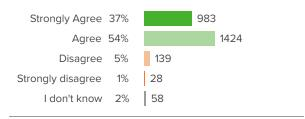
Favorable: 93%

Q.3: I feel well-informed about issues and activities that are important to the school community.



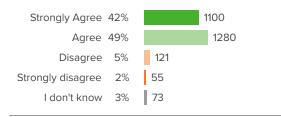
Favorable: 92%

Q.4: I feel well-informed about issues and activities that are important to the GPS district community.



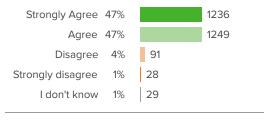
Favorable: 94%

Q.6: The school staff and administration addresses my questions or concerns on a timely basis.



Favorable: 93%

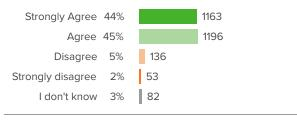
Q.5: I know who to reach out to if I have concerns about my child.



Favorable: 95%

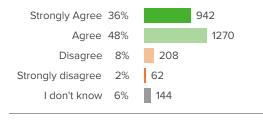


Q.7: The school administration is approachable and helpful.



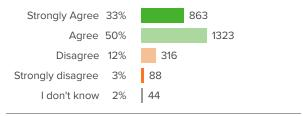
Favorable: 93%

Q.8: At my child's school, families are welcomed partners in their child/ren's learning.

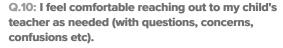


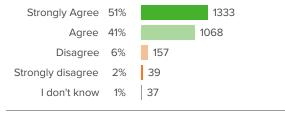
Favorable: 89%

Q.9: I know how my child is doing in school before I get my child's report card.



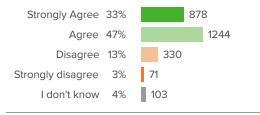
Favorable: 84%





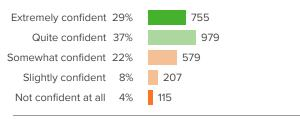
Favorable: 92%

Q.11: There are adequate opportunities for me to express my concerns and opinions about important issues impacting my child.



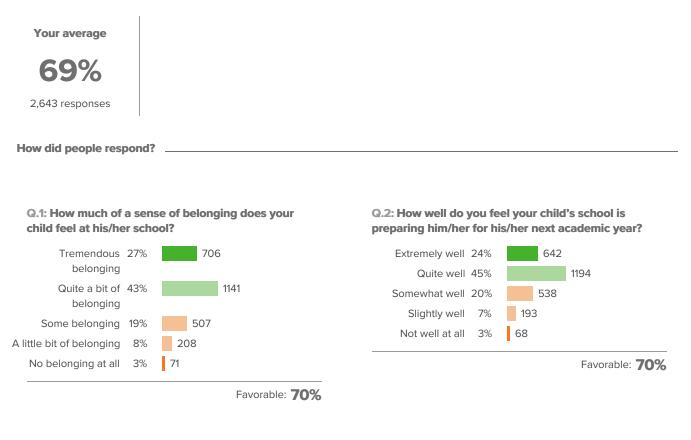
Favorable: 84%

Q.12: How confident are you in your ability to support your child's learning at home?

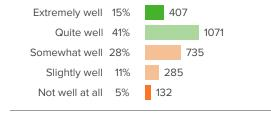


Favorable: 66%



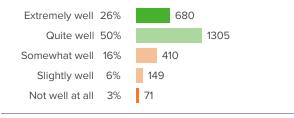


Q.3: How well do the activities offered at your child's school match his/her interests?



Favorable: 56%

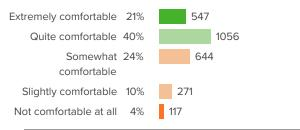
Q.4: At your child's school, how well does the overall approach to discipline work for your child?



Favorable: 76%

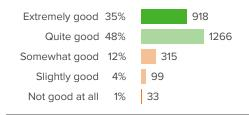


Q.5: How comfortable is your child in asking for help from school adults?



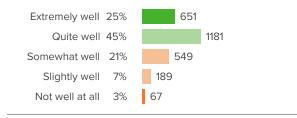
Favorable: 61%





Favorable: 83%

Q.7: How well do the teaching styles of your child's teachers match your child's learning style?



Favorable: 69%

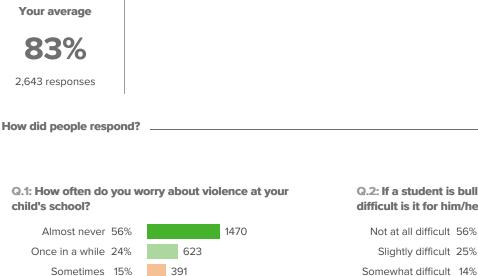
School safety

Frequently

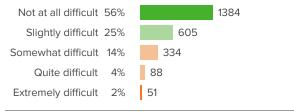
Almost always

4%

2%



Q.2: If a student is bullied at your child's school, how difficult is it for him/her to get help from an adult?



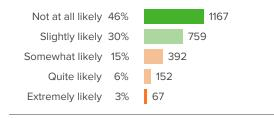
Favorable: 81%

PANORAMA

Q.3: How likely is it that someone from your child's school will bully him/her online?

105

47



Favorable: 76%

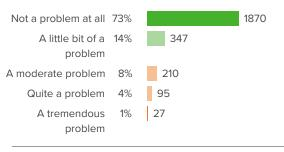
Favorable: 79%

Q.4: Overall, how unsafe does your child feel at school?



Favorable: 93%

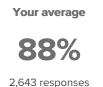
Q.5: To what extent are drugs a problem at your child's school?



Favorable: 87%



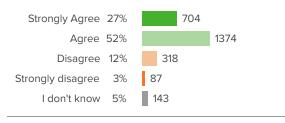
Student experience



2,01010000

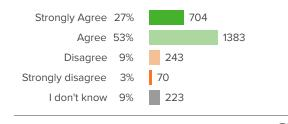
How did people respond?

Q.1: Teachers at this school provide my child with high-quality feedback about his/her academic, social, and behavioral progress.



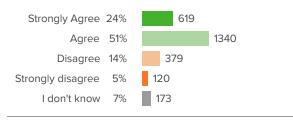
Favorable: 84%

Q.2: My child can get the extra help and resources they need to be successful.



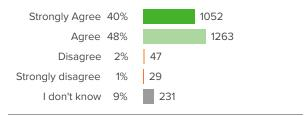
Favorable: 87%

Q.3: My child is challenged to meet high expectations at this school.



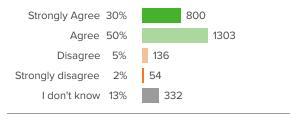
Favorable: 80%

Q.4: My child is taught to respect individual differences at school (gender, race/ethnicity, culture, socio-economics, disability, etc.)



Favorable: 97%

Q.5: The rules are fairly and consistently enforced at this school.



Favorable: 92%